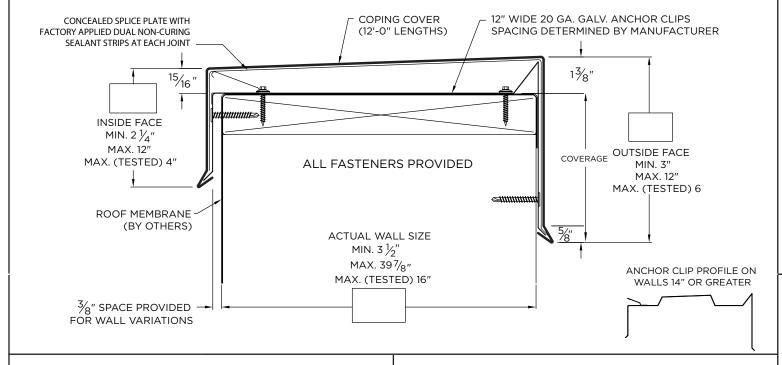


SECUREDGE COPING

TAPERED



APPROVALS*

ANSI/SPRI/FM 4435/ES-1
Test Pressures listed in notes





MATERIAL*

- ☐ 24 Ga. Galv. Steel
- 22 Ga. Galv. Steel
- ☐ .040" Aluminum
- .050" Aluminum
- .063" Aluminum
- OTHER:
- Color: _____
- Finish: _____
- Substrate: (For Top Fasteners)
- If substrate is not given, wood fasteners will be provided.
 - ☐ Metal

QUANTITIES

_____ Lineal Feet (12'-0" Lengths)

_____ Outside Miter (90°)

_____ Inside Miter (90°)

_____ Right Endcaps

__ Left Endcaps

Accessory Type* : \square Quicklock (Default) \square Welded (Surcharge)

_____ Right Endwall Flashing (Coping Version)

Left Endwall Flashing (Coping Version)

Right Endwall Flashing (Splice Plate Version)

_____ Left Endwall Flashing (Splice Plate Version)

* NOTES

- Oil canning can occur on larger face heights and wall widths; recommend 22 Ga.,.050" or .063" Aluminum for face height over 8" or wall width over 12".
- 24 Ga. and .040" Aluminum covers available for wall sizes 3.5" to 24" ONLY
- Unless otherwise noted, fabrication of miters and accessories are furnished standard utilizing a non-penetrating quicklock joint, then factory sealed watertight
- Welded accessories require a minimum material thickness of .050" Aluminum
- For non-90 miters, see separate print approval
- Product should be installed per provided installation instructions
- ANSI/SPRI/FM 4435/ES-1 test pressures up to 226 psf (Horizontal) and 391 psf (Vertical)

	n	\sim		CT		\frown
_	_					
	г.	u.	, _	- -	 •••	_

Project Name:					
Architect:					
Roofing Contractor:					

Project Type:

By selecting this box you have verified and confirmed that dimensions, sizes, and quantities						
are correct. All						
products will be						

installed in strict accordance with printed instructions.

Date:

Customer Service 866-458-3537 (Metal-Era) SHT #: _____ of ____ 09/17/24 DATE:

DRN BY: JJC

CKD BY: MM

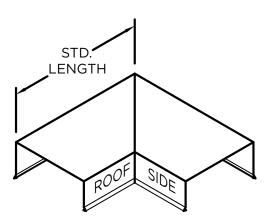
DWG #: ____15011-19292

REV:

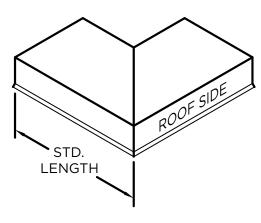


SECUREDGE COPING

STANDARD ACCESSORIES

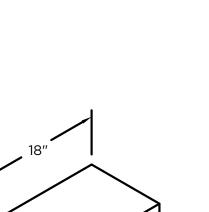




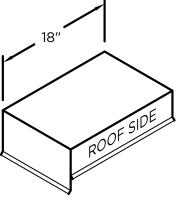


INSIDE MITER

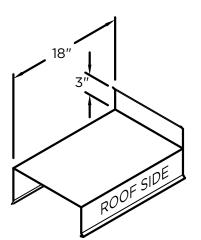
MITER STANDARD LEG LENGTH: WALL SIZE + 9 \(\frac{5}{8}'' = LENGTH \)



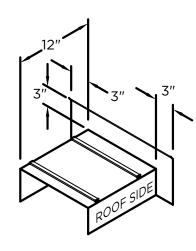
ENDCAP



(LEFT HAND SHOWN)



ENDWALL FLASHING COPING VERSION (RIGHT HAND SHOWN)



ENDWALL FLASHING SPLICE PLATE VERSION (RIGHT HAND SHOWN) (AVAILABLE ONLY IN .040" WELDED, PAINTED TO MATCH COPING)

NOTES

Additional accessories are available including:

- Transition Miters
- Straight Transition Miters
- "T" Miters
- "Z" Miters
- Step-up Miters
- Peak / Valley Miters
- Pilaster Caps
- Radius Coping
- Arched Coping

For additional accessory requirements, attach sketches or call manufacturer for assistance.

Customer Service 866-458-3537 (Metal-Era)

SHT #: _____ of ___ 09/17/24 DRN BY: CKD BY: 15011-19292